Monday 8th February 2021

Hello everyone,

I hope you all had a lovely weekend! Here is the learning for today. I am doing some Year | Phonics Assessments today so if I don't reply straight away to your messages or posts this is why but know I will reply as soon as I can.

Have fun!

Mrs Cole



Be the

reason

someone

smiles

today.



Subject Resources List

Handwriting:

- Whiteboard
- Whiteboard pen OR
- Pencil
- Exercise Book/Paper

Phonics:

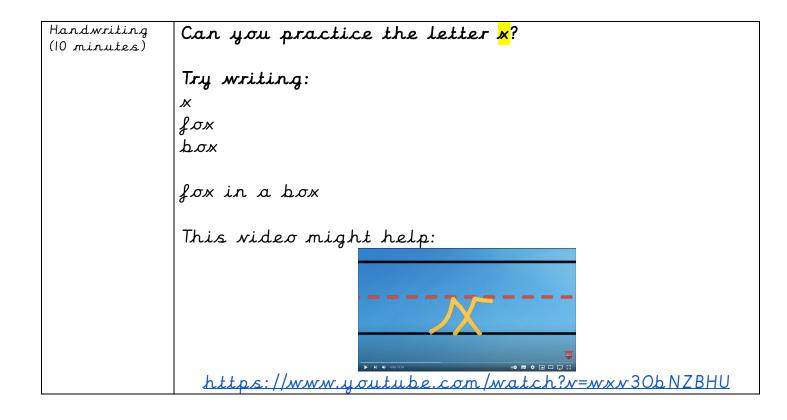
- Paper or exercise book
- Pencil

Maths:

- At least 5 toys
- A box

RE:

- · Pencil
- Paper
- · Colouring Pencils
- Scissors
- Glue/tape
- · Pancake recipe if you would like to make one



Phonics (20-30 minutes)

Today we are revising the 'ng' digraph. Watch the Phonics Fairy's video below:



ng, ng, ring ring

Login details:

https://ttsstorytimephonics.co.uk/

Username: Sporle Primary

Password: XA\$Ii@VB!QM8NqSh8iyeQHMg

Task:

Use your dough to make some pretend rings. Use some paper to make diamonds to go on the top. Get your grown up to write some of these 'ng' words and practice reading them from left to right, blending the sounds with your zip finger.

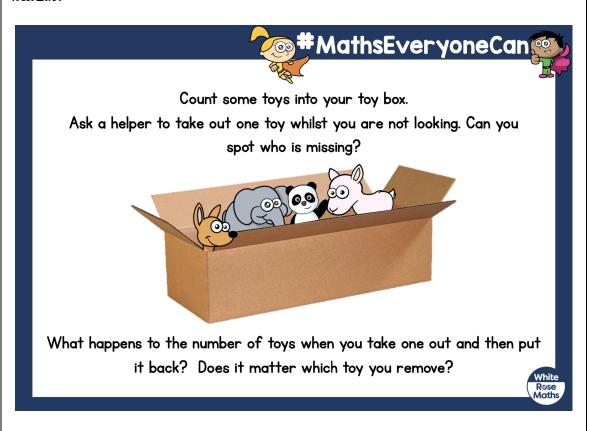
Extension: Sort them into real and Beegu words.

king
hing
spring
shing
swing
wings
sting
fang
zing

Maths (20 minutes)

Today we are learning about one more and one less.

Task:



Now play this game! Count how many ladybird dots you can see and then match it to the correct number by clicking on the number.



https://wordwall.net/play/10472/322/943

RE (10 minutes)

Today we are learning about Shrove Tuesday
Watch this video and have a read of the page
with an adult to help you answer the questions
below:



https://www.bbc.co.uk/newsround/47154807

Task: Now talk about these questions about Shrove Tuesday with a grown-up in your home.



1. Shrove Tuesday is the last day before what?



2. What is Lent?



3. How is Shrove Tuesday celebrated in England?

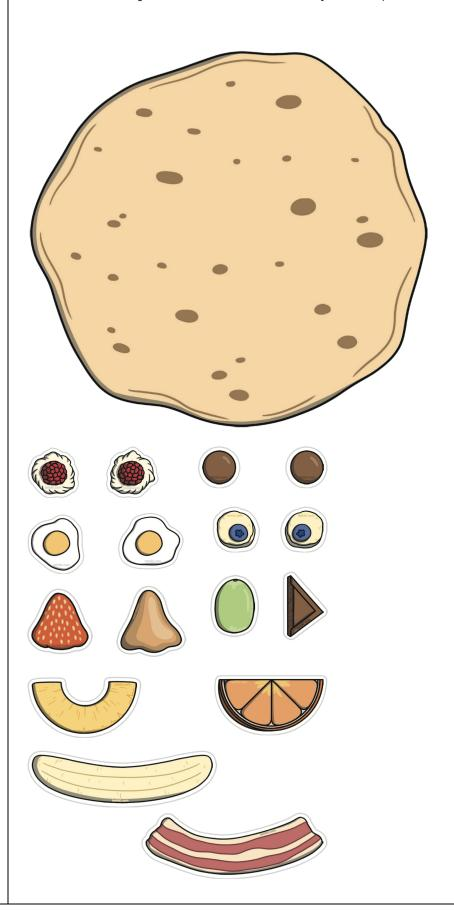
You could always have a go at making a pancake! Here is a recipe: https://www.bbcgoodfood.com/recipes/easy-

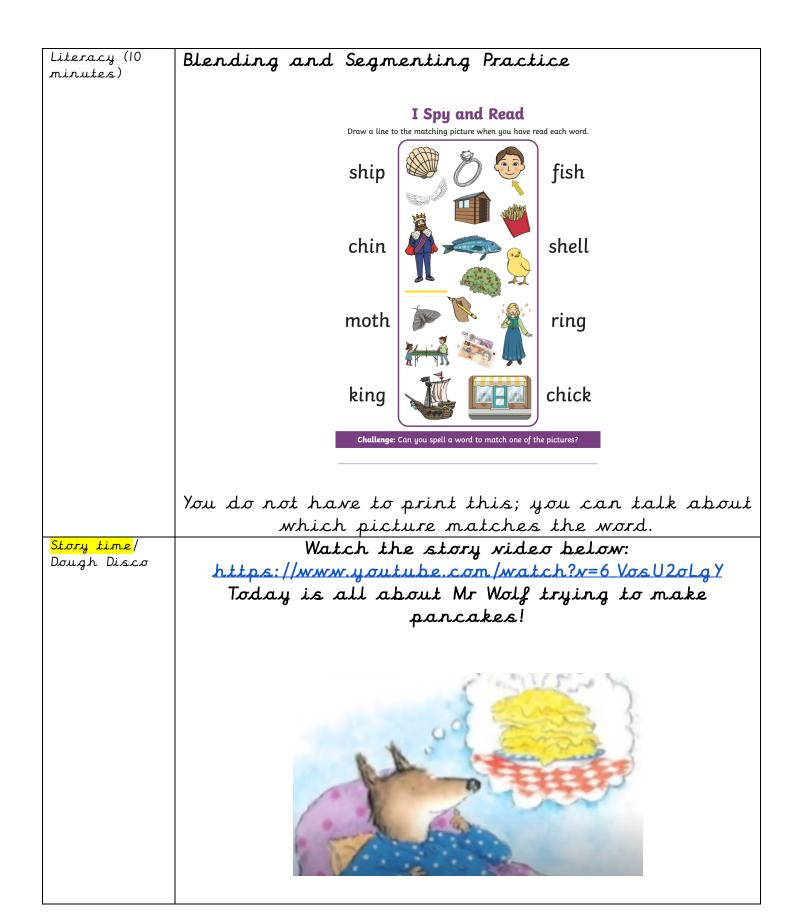
https://www.bbcgoodfood.com/recipes/easypancakes

Or design your own 'pancake face' by drawing it on a piece of paper or printing out this activity:

Can You Make a Face on the Pancake?

Cut and stick some eyes, a nose and a mouth to make a face on the pancake.





Cosmic Kids
Yoga/Singing

https://classroom.thenational.academy/lessons/growing-in-the-garden-74wk0d?activity=video&step=|

You will need......

Singing
Voice

Body to move

Imagination

and plenty of space to move around.